TATA CONSULTANCY SERVICES

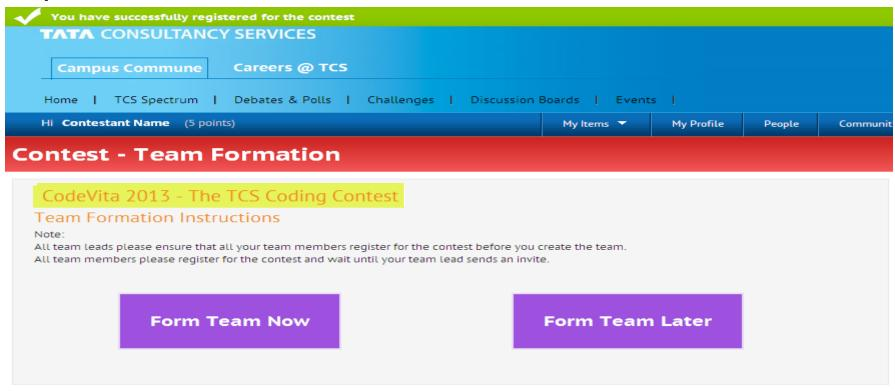


CodeVita 2013: TEAM FORMATION PROCESS

Gamification of competitive IT skills identification

If you are the TEAM LEADER, follow the below mentioned steps:

Step 1: Click "FORM TEAM NOW/ FORM TEAM LATER"



Back to Contest Page

Please ensure all your team members have registered for the contest

Step 2: Go through the instructions to form your team → Click "I have read the instructions"



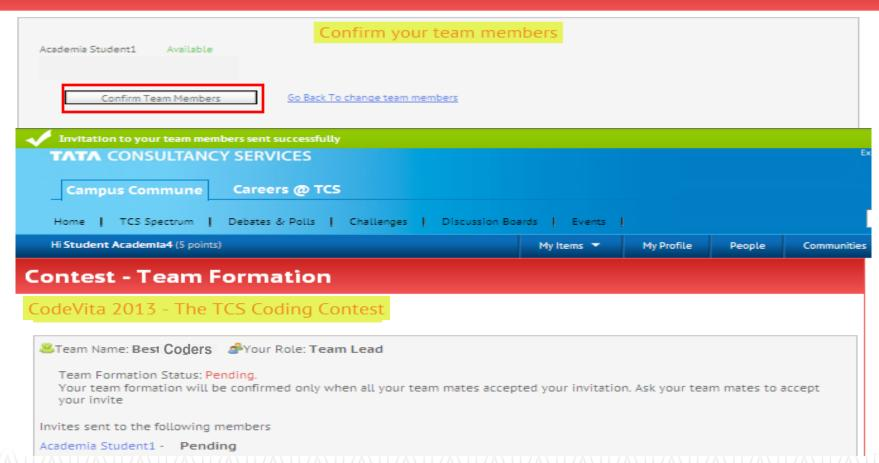
Step 3: Drag and Drop your team members → Click on Continue

Contest - Team Formation CodeVita 2013 - The TCS Coding Contest 🐣 Team Name: Best 🕻 ექცვ 🚅 Your Role: Team Lead 🚭 Team size: ე. You can invite 1 members to join your team. <u>A</u> <u>S</u> Drag your team member from the left column and drop in the right column Drop here Academia Student1 CT ACADEMIA STUDENT1 Student Academia5 Student Academia6 CT_ACADEMIA_STUDENT5 CT_ACADEMIA_STUDENT6 ETeam Name: Best I Coders Agour Role: Team Lead Team size: 2 You can invite 1 members to join your team. Drag your team member from the left column and drop in the right column Drop here S

- to Contest Page
- Ensure all your team members have registered for the contest.
- You will only be able to send an invite once your team member register for the contest

Step 4: Confirm your Team Members

Contest - Team Formation

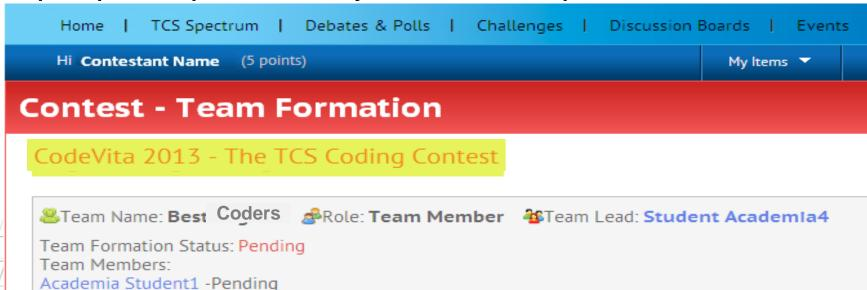


The Nomination Request will be sent to "Message "box of the Team Member

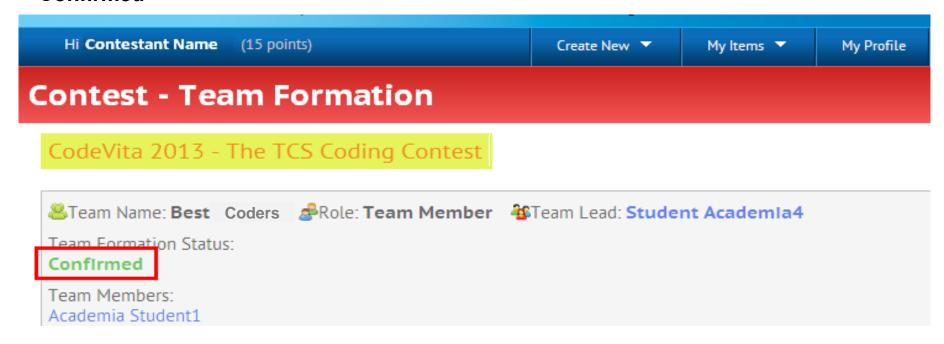
Step 1: Go to Message Box → Click on Requests → Accept Invitation from your Team Leader



Step 2: Upon Acceptance of Invite you will receive an update on the Team Status



Step 3: Once all TEAM MEMBERS accept the Invite, the Team Status will reflect "Confirmed"



REGISTRATION and TEAM FORMATION PROCESS Ends

TATA CONSULTANCY SERVICES



Thank You

Experience certainty.

IT Services Business Solutions Outsourcing